

24" rectangular undermount bathroom sink K-2297

Features

- Rectangular basin
- Overflow drain
- No faucet holes; requires wall- or counter-mount faucet
- Coordinates with other products in the Kathryn collection

Material

Vitreous china

Installation

Undermount

Recommended Products/Accessories

K-23726 Drain treatment K-23725 Cast iron cleaner





Codes/Standards

ASME A112.19.2/CSA B45.1 All applicable US Federal and State material regulations ADA ICC/ANSI A117.1 CSA B651

KOHLER® One-Year Limited Warranty

See website for detailed warranty information.

Available Colors/Finishes

Color tiles intended for reference only.

Color Code Description

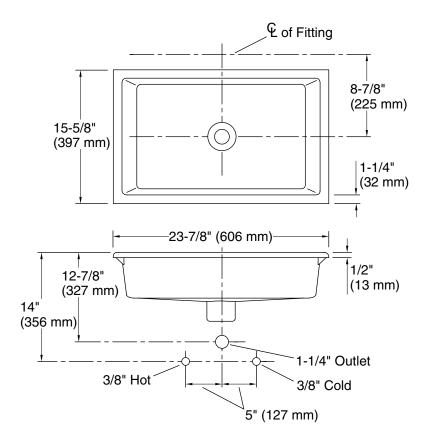
0	White
96	Biscuit

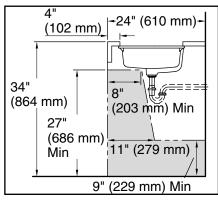




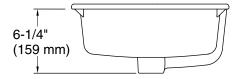
Kathryn™ 24" rectangular undermount bathroom sink

K-2297





Recommended ADA Installation



Technical Information

All product dimensions are nominal.

Bowl configuration:	Single
Installation:	Undermount
Bowl area (Only):	Length: 21-3/8" (543 mm)
	Width: 13-1/8" (333 mm)
	Bowl depth: 4-7/8" (123 mm)
	With overflow: Yes
	Water depth: 3-5/16" (84 mm)
With overflow:	Yes
Drain hole:	1-3/4" (44 mm)
Template:	Undermount, 1241343-7, required, not included

Notes

Install this product according to the installation instructions.

NOTICE: Countertop manufacturer or cutter must use the current product template available at www.kohler.com, or by calling 1-800-4KOHLER. Kohler Co. is not responsible for cutout errors when the incorrect cutout template is used.

Select a faucet with a minimum spout reach of 4-5/8# (117 mm). Refer to the faucet rough-in dimensions to ensure the spout will reach over the bathroom sink rim into the basin.

ADA, CSA B651 compliant when installed to the specific requirements of these regulations.

